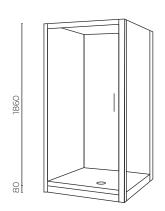
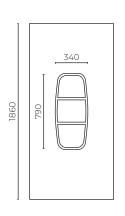


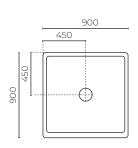
CABRIS SQUARE MOULDED WALL

900mm Shower Enclosure

LEVCA9X2MWWH | LEVCA9X2MWPOL









CONSTRUCTION: Acrylic **WIDTH (MM):** 900 **DEPTH (MM):** 900 **HEIGHT (MM):** 1940 DOOR/S: 1

SHAPE: Square

TRAY UPSTAND (MM): 35 **WASTE LOCATION:** Centre

MOULDED: Yes

MOULDING: Left/right hand

WARRANTY: 10 years on Acrylic walls, tray and doors,

2 years on shower seals

FEATURES

- · Pivot hinge door
- · Solid chrome on brass handle
- · Extra height (1860mm door)
- · Complete with glue, silicone & waste trap
- · Magnetic close door
- · Safety glass AS/NZS 2208:1996

SPARE PARTS

- · LEVNL1221N9** / Door & return
- · LEVWL92SMW / Wall
- · LEVAUF90 / Tray
- · LEVGP2 / Glue pack (for polished)
- · LEVGP1 / Glue pack (for white)
- · LEVGD6 / Trap with chrome lid

FINISHES AVAILABLE:



