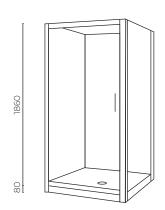
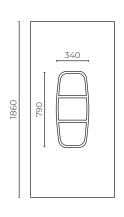


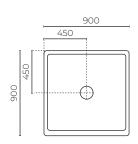
## **CABRIS SQUARE MOULDED WALL**

900mm Shower Enclosure

LEVCA9X2MWWH | LEVCA9X2MWPOL









**CONSTRUCTION:** Acrylic **WIDTH (MM):** 900 **DEPTH (MM):** 900 **HEIGHT (MM):** 1940 DOOR/S: 1

**SHAPE:** Square TRAY UPSTAND (MM): 35

**MOULDED:** Yes

MOULDING: Left/right hand

**WASTE LOCATION:** Centre

WARRANTY: 10 years on Acrylic walls, tray and doors,

2 years on shower seals

## **FEATURES**

- · Pivot hinge door
- · Solid chrome on brass handle
- · Extra height (1860mm door)
- · Complete with glue, silicone & waste trap
- · Magnetic close door
- · Nano-coated safety glass/safety glass AS/NZS2208:1996

## **SPARE PARTS**

- · LEVNL1221N9\*\* / Door & return
- · LEVWL92SMW / Wall
- · LEVAUF90 / Tray
- · LEVGP2 / Glue pack (for polished)
- · LEVGP1 / Glue pack (for white)
- · LEVGD6 / Trap with chrome lid

## **FINISHES AVAILABLE:**





